



Enjoy a relaxing, sporty and sensational getaway!

Mini Freestyle are compact and lightweight easy-to-tow caravans, with the exclusive advantage of a height of less than 2 m thanks to their pop-up roof (MINI + SPORT EDITION).



To discover the world of compact caravans!

www.mini-freestyle.com



Page 4

Pages **6 - 11**





THEIR INCOMPARABLE ASSETS

DON'T STOP THERE:



Dimensions

- MINI & SPORT EDITION : Height of less than 2 metres (no increase in the motorway toll cost)
- Can be parked in your garage
- · Easy to drive
- · Access all areas: suitable for weekend breaks as well as longer holidays
- Low fuel consumption
- Practical volumes, reduced weight

Design

- XPS STYROFOAM™ insulation
- · Polyester bodywork: better resistance against impacts and weather conditions
- · Natural ventilation thanks to the canvas pop-up
- Tri-combi refrigerators (Gas, 12 V or 230 V)



Consult our website for more information on our ranges of low-profile caravans!

www.mini-freestyle.com











For 2 people



L: 3,95 m H:1,98 m



From 750 kg

Equipment as standard

- · XL width entrance door
- Roof in reinforced polyesters
- Dining area that can be transformed into a large bed, 140x190 cm
- Shock absorbers
- Refrigerator, 85 L
- Stainless steel 2-ring hob and sink





Do you want more technical details? www.mini-freestyle.com











For 2 people



L: 4,42 m H:1,98 m



From 750 kg

Equipment as standard

- Reinforced polyester roof
- Shock absorbers
- Stainless steel double hotplate + sink
- 85 l fridge

- Dining area that can be transformed into a large bed 140x190 cm
- Toilet cubicle with WC and wash basin







+ Easy access to the rear kitchen











For 2 people



L: 4,42 m H: 1,98 m

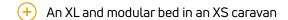


From 750 kg

Equipment as standard

- · XL width entrance door
- Roof in reinforced polyesters
- Shock absorbers


- Refrigerator, 85 L
- Stainless steel 2-ring hob and sink

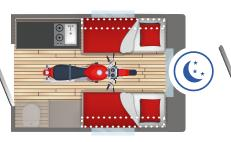















The MINI FREESTYLE 300 RACING EDITION

is optimised to allow you to share your passion wherever you go.

Practical with or without a motorcycle, it has a lifting floor with a ramp, and 2 sleeping configurations (twin beds and large bed) to give you the choice of sleeping with or without your bike.





For 2 people



L: 4,42 m H: 1,98 m



From 1050 kg

Equipment as standard

- Large door at the rear
- Roof and sides in reinforced polyesters
- · Dining area that can be transformed into a large bed, 184x190 cm
- Refrigerator, 70 L

- Stainless steel 2-ring hob and sink
- Standard motorcycle transport equipment
- + Safety Pack: see details on page 19.







Do you want more technical details? www.mini-freestyle.com



Electric winch as standard







It offers outstanding comfort, superior design and flexible sleeping configurations.

When travelling as a couple or a group of three, this caravan will be your ideal ally for touring the roads.







For 3 people



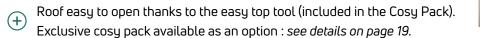
L: 5,33 m H: 2,00 m



From 1000 kg

Equipment as standard

- Roof in reinforced polyesters
- Shock absorbers
- Stainless steel 3-ring hob
- Refrigerator, 85 L
- Fixed fresh watertank 45L
- Permanent front bed 149X187
- Rear dinette convertible into 1-person bed 190x675
- + Safety & shower packs available as an option: see details on page 19.

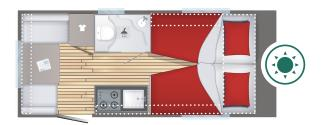


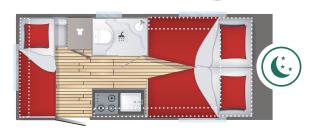












Do you often travel as a family and/or with friends

and want to enjoy more comfort on your travels?

The **EXCLUSIVE LINE 442** is made for you!

Spacious and comfortable, you can configure this caravan to meet all your needs, especially in terms of sleeping arrangements.









L: 5,91 m H: 2,00 m



From 1050 kg

Equipment as standard

- Roof in reinforced polyesters
- Shock absorbers
- Stainless steel 3-ring hob
- Refrigerator, 85 L
- Fixed fresh watertank 45L
- Rear dinette converts into 1-person bed 190x675
- + Safety & shower packs available as an option: see details on page 19.
- · Twin beds convertible into a king-size bed
- Roof easy to open thanks to the easy top tool (included in the Cosy Pack). Exclusive cosy pack available as an option: see details on page 19.







Technical Characteristics	MINI 270	MINI 290	MINI 300	SPORT EDITION
BERTHS	2	2	2	2
DIMENSIONS				
Overall length	3,95	4,42	4,42	4,42
external body length	2,99	3,47	3,47	3,47
Internal length	2,50	2,97	2,97	2,97
nternal height	1,87	1,87	1,87	1,87
verall width	2,03	2,03	2,03	2,03
verall width	1,90	2,03 1,90	1,90	1,90
	1,90	1,90	1,90	1,90
verall height (roof closed)	1,98	1,98	1,98	1,98
verall height (roof open)	2,33	2,33	2,33	2,33
ront door size (mm)	1230x980	1411x530	1230x980	1230x980
wning length +/-5%	X	X	X	X
EIGHTS (kg)				
mpty weight	566	595	659	742
lass in running order	583	612	676	759
ax authorized weight	750	750	750	1050
dministrative payload modification	750/1200	750/1200	750/1200	1050/1200
	750/1200	7 307 1200	730/1200	1030/1200
UTONOMY		,	,	,
esh water jerrycan 20L	✓	√	√	√
ockets 230V	3	3	4	4
ixed fresh watertank 45L + 30-litre waste water tank	X	0	X	0
BEDROOM				
itting group transformable into a bed (cm)	190x140	190x140	190x186	190x184
ear dinette convertible into 1-person bed	X	X	X	X
ermanent front bed	X	×	×	×
ssisted base opening	X	×	X	X
ssisted base opening				
atted bed frame	X	X	X	X
win beds convertible into a king-size bed	X	X	X	X
ITCHEN				
hree-way Fridge (12V/230V/GAS)	√ 85L	√ 85L	√ 85L	√70L
tainless steel sink	X	✓	X	X
tainless steel cooking plate with 2 gas burners	√	×	√	✓
Burner stainless steel stove	×	$\stackrel{\sim}{\checkmark}$	×	×
Burner stainless steel stove				
	X	X	X	X
ATHROOM		,		,
assette toilet	X	✓	X	<u> </u>
QUIPMENT				
torage unit under washbasin	X	\checkmark	X	X
orner washbasin	X	✓	X	X
ooden shower duck board	X	0	X	0
alvanized chassis and drawbar	~~~~~~~~~~~~~~~~~~~~~~~~~~~~~~~~~~~~~~	√	~	√
dependant wheel with shock absorbers	v	./	./	./
		v ,	V /	V
utomatic braking by recoil inertia	✓	√	<u> </u>	√
luminum wheels	X	X	X	V.
/heel trims	✓.	✓.	√ .	X
olyester side walls	✓	\checkmark	\checkmark	\checkmark
RP side skirt	✓	✓	✓	✓
L width entrance door	\checkmark	X	✓	\checkmark
RP roof with canvas roof extension	· ✓	<i>√</i>	· · · · · · · · · · · · · · · · · · ·	· /
puble-paned opening window	· ✓	✓	✓	· /
ont window	v		V	· ·
		√		√
ear window	X	✓,	X	X
D Awning light	X	√	√	√ .
as bottle storage	\checkmark	\checkmark	\checkmark	\checkmark
op-up roof Insulation	0	Ο	0	0
as strut assisted roof lift	X	X	X	X
ombined blinds & fly nets	<i>~</i>	\sim	→	, , , , , , , , , , , , , , , , , , ,
ED spotlights for reading with USB	v	* /	× /	./
ED SPORIGING TO TEACHING WILL USD	·	V	•	V
ransformer/charger module 230V/12V including ground fault circuit breaker	✓,	✓,	√	√
re equipment TV : SAT and 230V sockets	√	\checkmark	\checkmark	\checkmark
Electric winch	X	X	X	✓
.ED interior lighting	✓	✓	✓	✓



EXCLUSIVE 380 EXCLUSIVE 442

3	3		
· ·	,		
5,33	5,91		
4,38	4,88		
3,91			
3,91	4,40		
1,95	1,95		
2,03	2,03		
1,90	1,90		
2.00	2.00		
2,33	2.33		
1411x530	1411x530		
6,71	7,28		
0,71	7,20		
060	005		
862	925		
879	942		
1000	1050		
1000/1300	1050/1300		
X	X		
5	4		
5	4		
	√		
X	X		
190x675	190x675		
149x187	X		
X	X		
\mathcal{L}	, , , , , , , , , , , , , , , , , , ,		
✓ ×	2x95x195 ou 190x195		
^	2x90x190 0u 190x190		
(a = 1	/ - =:		
✓ 85L	✓ 85L		
\checkmark	\checkmark		
X	X X		
X	X		
× × ×	√		
	·		
√	√		
	V		
	,		
✓.	√ .		
✓	√		
\checkmark	✓		
\checkmark	✓		
✓	✓		
	·		
,/	,		
v v	v		
\frac{\fir}}}}}}{\frac{\frac{\frac{\frac{\frac{\frac{\frac{\frac{\	\frac{\fir}}}}}}{\frac{\frac{\frac{\frac{\frac{\frac{\frac{\frac{\		
V ,	V		
√	√		
X	X		
\checkmark	✓		
✓	\checkmark		
	×		
· /	, , , , , , , , , , , , , , , , , , ,		
V	· · · · · · · · · · · · · · · · · · ·		
V	V		
√	✓.		
✓	✓		
✓	✓		
✓	✓		
· /	·		
,,	· /		
*	· /		
V	V		
X	<u> </u>		
	/		

MINI	SPORT EDITION	EXCLUSIVE LINE
0	0	X
0	✓	✓
O ¹⁾	O ²⁾	✓
0	0	O + electric roof lift EASYTOP roof lift
	0	O O V

J	• Fabric CLOUD (Okg)	X	X	0
	• Transport of bicycles (16 kg)	O ₃₎	X	0
	• Transport of motocycles (18 kg)	O ₃₎	\checkmark	X
	•TRUMA Gasheater 2200 (14 kg)	X	X	0

✓ STANDARD O OPTIONAL X NOT AVAILABLE











